Uncovering Network Tarpits with Degreaser

Lance Alt and Robert Beverly

Naval Postgraduate School Center for Measurement and Analysis of Network Data Computer Science Dept.

May 22, 2014

CAIDA Topology/BGP Meeting



L. Alt & R. Beverly (NPS)

Outline



2 Degreaser

3 Experiments





L. Alt & R. Beverly (NPS)

CAIDA Topo 2014 2 / 30

イロト イヨト イヨト イヨト

Cyber-Deception and Network Measurement

- Internet measurements reliant on (fragile) inferences
- Available tools are Tricks and hacks Internet was not intended to be measured
- Inherent difficulty means researchers are happy to get *any* results, and don't question them

Question:

 Should measurement research assumptions include a more adversarial model?



Cyber-Deception and Network Measurement

- Internet measurements reliant on (fragile) inferences
- Available tools are Tricks and hacks Internet was not intended to be measured
- Inherent difficulty means researchers are happy to get any results, and don't question them

Question:

 Should measurement research assumptions include a more adversarial model?



Active Cyber Defense

- Typical assumption for active measurements: a host either responds (truthfully) or does not
- For instance, a non-response:
 - Firewall or other blocking
 - Protocol/service/measurement trick not supported
- However, a third choice is gaining momentum: deception
 - Provide a false response to influence adversary's behavior
 - Canonical example: honeypots
- In our world: fake networks, fake hosts

Motivation

- How prevalent are deceptive networks/hosts on the Internet?
- How do Internet topology scans treat these "fake" networks?
- (Or: how much junk/noise is creeping into our global measurements)
- Can "fake" networks/hosts be identified?
- IS THIS REAL?? \Rightarrow



The Target: Tarpits

Network Tarpits

- This talk focuses on one form of deceptive network behavior: tarpits
- Originally conceived as a defensive mechanism
- Idea: attempt to slow (or stop) various forms of network scanning (e.g. for open services)
- Two well-known applications:
 - LaBrea
 - Linux Netfilter (via TARPIT plugin)
- General Idea:
 - A single machine pretends to be all unused hosts on a subnetwork
 - Answers for all requests to those fake hosts
 - By setting TCP window to zero...
 - And never letting go ...
- Let's look at LaBrea in detail

Image: A matrix of the second seco

LaBrea Layer-2 Capture

- Two modes of operation:
 - ARP-timeout actively captures unused addresses
 - Hard capture only listens on specific addresses
- LaBrea promiscuously listens for ARP requests
- If no answer to (multiple) requests, LaBrea assumes IP not in use...
- And claims to be that IP (always with same MAC)

• Example: 10.1.10.102 is a real host attempting to connect to (non-existent) host 10.1.10.210:

06:20:44.848758 ARP, Request who-has 10.1.10.210 tell 10.1.10.102, length 46 06:20:45.953257 ARP, Request who-has 10.1.10.210 tell 10.1.10.102, length 46 06:20:46.962535 ARP, Request who-has 10.1.10.210 tell 10.1.10.102, length 46 06:20:47.970023 ARP, Request who-has 10.1.10.210 tell 10.1.10.102, length 46 06:20:47.970130 ARP, Reply 10.1.10.210 is-at 00:00:0f:ff:ff:ff:ff length 28

< ロ > < 同 > < 三 > < 三

LaBrea Layer-2 Capture

- Two modes of operation:
 - ARP-timeout actively captures unused addresses
 - Hard capture only listens on specific addresses
- LaBrea promiscuously listens for ARP requests
- If no answer to (multiple) requests, LaBrea assumes IP not in use...
- And claims to be that IP (always with same MAC)
- Example: 10.1.10.102 is a real host attempting to connect to (non-existent) host 10.1.10.210:

06:20:44.848758 ARP, Request who-has 10.1.10.210 tell 10.1.10.102, length 46 06:20:45.953257 ARP, Request who-has 10.1.10.210 tell 10.1.10.102, length 46 06:20:46.962535 ARP, Request who-has 10.1.10.210 tell 10.1.10.102, length 46 06:20:47.970023 ARP, Request who-has 10.1.10.210 tell 10.1.10.102, length 46 06:20:47.970130 ARP, Reply 10.1.10.210 is-at 00:00:0f:ff:ff:ff, length 28

(日) (同) (日) (日)

LaBrea

LaBrea ICMP Response

After layer-2 capture, LaBrea responds to TCP and ICMP

• Example ping from 10.1.10.102 to 10.1.10.205:

06:20:31.501417 ARP, Request who-has 10.1.10.205 tell 10.1.10.102, length 46 06:20:33.501954 ARP, Request who-has 10.1.10.205 tell 10.1.10.102, length 46 06:20:34.503146 ARP, Request who-has 10.1.10.205 tell 10.1.10.102, length 46 06:20:34.503257 ARP, Reply 10.1.10.205 is-at 00:00:0fifififif.ength 28 06:20:34.504452 IP 10.1.10.102 > 10.1.10.205 ICMP echo request, id 61467, seq 3, length 64



< ロ > < 同 > < 三 > < 三

LaBrea ICMP Response

- After layer-2 capture, LaBrea responds to TCP and ICMP
- Example ping from 10.1.10.102 to 10.1.10.205:

06:20:31.501417 ARP, Request who-has 10.1.10.205 tell 10.1.10.102, length 46 06:20:33.501954 ARP, Request who-has 10.1.10.205 tell 10.1.10.102, length 46 06:20:34.503146 ARP, Request who-has 10.1.10.205 tell 10.1.10.102, length 46 06:20:34.503257 ARP, Reply 10.1.10.205 is-at 00:00:0fif:fif:ff.ff.length 28 06:20:34.504452 IP 10.1.10.102 > 10.1.10.205 ICMP echo request, id 61467, seq 3, length 64 06:20:34.504536 IP 10.1.10.205 > 10.1.10.102: ICMP echo reply, id 61467, seq 3, length 64



LaBrea

LaBrea TCP Response

- LaBrea also responds to TCP connection attempts to any TCP port
- TCP SYN/ACK has an advertised window of 10 (or 3), and no TCP options
- Never ACKs or ACKs with zero window (persistent mode)
- Example HTTP from 10.1.10.102 to 10.1.10.210:

06:20:47.971276 IP 10.1.10.102.51161 > 10.1.10.210.http: Flags [S], seq 3536100821, win 65535, options [mss 1460,nop,wscale 4,nop,nop,TS val 1194569089 ecr 0,sackOK,eol], length 0 06:20:47.971475 IP 10.1.10.210.http > 10.1.10.102.51161: Flags [S.], seq 1457023515, ack 3536100822, win 10, length 0



(日) (同) (三) (三)

LaBrea

LaBrea TCP Response

- LaBrea also responds to TCP connection attempts to any TCP port
- TCP SYN/ACK has an advertised window of 10 (or 3), and no TCP options
- Never ACKs or ACKs with zero window (persistent mode)
- Example HTTP from 10.1.10.102 to 10.1.10.210:

06:20:47.971276 IP 10.1.10.102.51161 > 10.1.10.210.http: Flags [S], seq 3536100821, win 65535, options [mss 1460,nop,wscale 4,nop,nop,TS val 1194569089 ecr 0,sackOK,eol], length 0 06:20:47.971475 IP 10.1.10.210.http > 10.1.10.102.51161: Flags [S.], seq 1457023515, ack 3536100822, win 10, length 0



(日) (同) (三) (三)

Outline











L. Alt & R. Beverly (NPS)

CAIDA Topo 2014 10 / 30

・ロト ・ 日 ・ ・ ヨ ・ ・ ヨ ・

Experiments

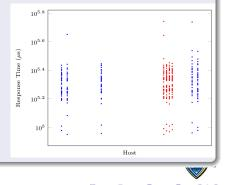
- In the lab (where things worked great)
- Set up LaBrea tarpit on /29 within Comcast



< 台社

What Doesn't Work: Response Time

- Does LaBrea respond faster or slower than a real host?
 - LaBrea is much slower to respond in ARP-timeout mode
 - Unreliable due to ARP caching
- PlanetLab scan to /24 containing LaBrea
 - 60 Planet Lab nodes
 - Red dots are LaBrea responses
 - Blue dots are real host responses
- No distinguishable difference when not running in ARP-timeout mode



What Doesn't Work: Port Scanning

- What about looking for hosts listening on all TCP ports?
 - Search space too big!
 - $2^{32} \times 2^{16}$ scans
- We could search for hosts with more than XX listening ports...
 - This still requires multiple scans per host

However its easier than that!



What Doesn't Work: Port Scanning

- What about looking for hosts listening on all TCP ports?
 - Search space too big!
 - $2^{32} \times 2^{16}$ scans
- We could search for hosts with more than XX listening ports...
 - This still requires multiple scans per host

However its easier than that!



What Does Work

- We can easily detect tarpit hosts using only:
 - TCP Window Size
 - TCP Options
- Key Advantages
 - Only one TCP connection per host
 - Requires sending only 3 packets per host
 - Not susceptible to network noise (like response time measurements)



Ground Truth

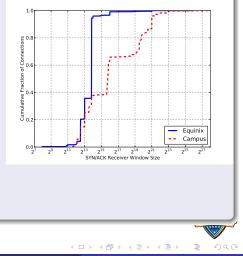
- To understand how tarpit traffic characteristics differ from "normal" traffic
- We analyze two traffic traces

Trace	Duration	Packets	Bytes	Flows
Equinix SanJose (CAIDA)	60s	31M	24G	5.4M
Campus (NPS)	3600s	48M	34G	1.2M



TCP Window Size

- Observed Window Sizes
 - 155,490 TCP connections
 - 407 (0.2%) zero windows
 - Everything else greater than 200 bytes
- LaBrea Window Size
 - Configurable
 - Default: 10 or 3
- Netfilter Window Size
 - Not Configurable
 - Default: 5



TCP Options

 Equinix and NPS traces showed a very high percentage of connections that used TCP options

	Equinix Trace
7.8%	No options
92.2%	At least one option

• LaBrea and Netfilter **never** reply with TCP options

NPS Trace		
0%	No options	
100%	At least one option	



Detection In The Wild

New tool: Degreaser

- Network scanner that can detect tarpitting hosts
- GPL Licensed (will be available soon)
- Multi-threaded, C++
- libcrafter for packet manipulation

Host 65.240.192.189	: No response.		
Host 62.97.115.180	: Labrea Host. WinSize=3	TCPFlags=SA	TCPOptions=
Host 31.202.125.145	: No response.		
Host 110.29.8.230	: Rejecting. WinSize=0	TCPFlags=AR	TCPOptions=
Host 59.28.4.215	: Real Host. WinSize=14480	TCPFlags=SA	TCPOptions=MWST
Host 186.98.169.75	: No response.		
Host 144.93.146.200	: No response.		
Host 168.62.42.151	: Real Host. WinSize=8192	TCPFlags=SA	TCPOptions=MWST



Detection in the Wild

Degreaser Internals

- Sends TCP SYN to host and waits for responding SYN/ACK
 - Includes MSS, TSVAL, SACK and WSCALE options
- Window size. Is it abnormally small?
 - Small size is good indication of a tarpit
- Did any TCP options get returned?
 - Existence rules out tarpit (except MSS, possibly)

But Wait!

 A real host might legitimately have a small window size and not use options.



Detection in the Wild

Degreaser Internals

- Sends TCP SYN to host and waits for responding SYN/ACK
 - Includes MSS, TSVAL, SACK and WSCALE options
- Window size. Is it abnormally small?
 - Small size is good indication of a tarpit
- Did any TCP options get returned?
 - Existence rules out tarpit (except MSS, possibly)

But Wait!

 A real host might legitimately have a small window size and not use options.



Detection in the Wild

Send a Data Packet

Send a data packet of size one less than the window size

- A real host would send an ACK, but neither LaBrea nor Netfilter do!
- The data packet can also distinguish between LaBrea and Netfilter:
 - LaBrea: Won't respond with ACK unless payload > window size
 - Netfilter: Immediately sets window to zero.



Outline



Degreaser







L. Alt & R. Beverly (NPS)

CAIDA Topo 2014 21 / 30

・ロト ・ 日 ・ ・ ヨ ・ ・ ヨ ・

Probing

Scanning

- Does anyone actually admit to using this stuff?
 - BizSystems (3 IP addresses)
- What about on the larger Internet?

scans.io

- Began our experiments by looking at scans.io
- Idea: *degrease* networks in order of their occupancy
- Didn't work:
 - High-occupancy networks were CDNs, hosting centers
 - scans.io looking for application-layer connects, not just TCP establishment

Probing

Scanning

- Does anyone actually admit to using this stuff?
 - BizSystems (3 IP addresses)
- What about on the larger Internet?

scans.io

- Began our experiments by looking at scans.io
- Idea: degrease networks in order of their occupancy
- Didn't work:
 - High-occupancy networks were CDNs, hosting centers
 - scans.io looking for application-layer connects, not just TCP establishment

Probing

Scanning

Instead...

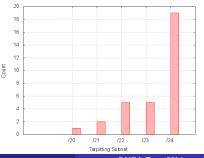
- Scanned over 4 million IP addresses from NPS over a 4 week period, starting in April, 2014
 - Scanned slowly not to raise suspicion from IT dept.
 - Used cryptographic permutation to "randomize" the scan
 - $\bullet\,$ We have scanned at least one host from 25% of the /24 subnets
- Found 18 tarpitting hosts directly via degreaser



Results

Scanning Results

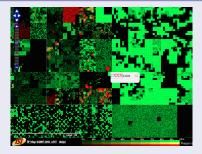
- Of the 18 hosts:
 - 10 were LaBrea (non-persist mode)
 - 6 were LaBrea (persist mode)
 - 16 were address blocks assigned to universities
 - 2 were commercial address blocks
- Completed an exhaustive search on subnets containing these hosts
- Largest: /20
- Over 20,700 IP addresses showing tarpit-like behavior.
- Across 7 autonomous systems and 3 countries.

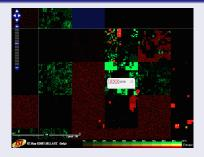



Experiments

Results

ISI Internet Census Data







Some example from census data. The indicated blocks of green cells – high occupancy subnets? Nope. All fake.

Degreaser

Experiments

A view from Ark

- Impacts Ark traceroute data too...
- How many randomly chosen destinations respond to traceroute?
- Survey of Ark traces in April, 2014

A typical subnetwork (1/6 respond):

130.207.24.0/23: - 130.207.24.20 Status: False - 130.207.25.62 Status: True - 130.207.25.98 Status: False - 130.207.24.149 Status: False - 130.207.24.156 Status: False - 130.207.25.161 Status: False

A LaBrea subnet (16/16 respond):

XXX, YYY, 252, 0/22: XXX.YYY.252.89 Status: True XXX.YYY.253.62 Status: True - XXX YYY 254 164 Status: True - XXX.YYY.255.86 Status: True - XXX YYY 252 133 Status: True - XXX YYY 253 6 Status: True XXX, YYY, 254, 148 Status: True - XXX.YYY.255.6 Status: True - XXX YYY 252 98 Status: True - XXX.YYY.253.136 Status: True - XXX.YYY.254.76 Status: True - XXX YYY 255 232 Status: True - XXX.YYY.252.203 Status: True - XXX.YYY.253.127 Status: True - XXX YYY 254 26 Status: True - XXX.YYY.255.80 Status: True

7

Outline

1 Background

2 Degreaser

3 Experiments





L. Alt & R. Beverly (NPS)

・ロト ・ 日 ・ ・ ヨ ・ ・ ヨ ・

Take Aways

- Cyber deception is real
- Open question as to whether its use is increasing
- But, general caution to measurement researchers to be more cognizant of deception
- What we've discovered is in the noise relative to the entire Internet, but still represents large networks
- And significant that we were able to discover these needles in a haystack



Future Work

Future Work

- Integrate into nmap?
- Understand subnets that return zero window (particularly 166/8
- Build a better tarpit?
- Combine with topology deception?
- Measure tarpits (and general deception behavior) over time.



- Developed methodology and tool, degreaser, to detect tarpits
- Found strong evidence of active tarpits in the Internet
- Observations on deception within Internet measurement work

Thanks!		
	Questions?	

